

San Bernardino County Pool Summary (as of 11/30/01)

Security Type	Par Value	Amortized Cost	Market Value	Market % of Portfolio	Yield to Maturity	Weighted Average Maturity	Durat To W
Ond'factor of Dance's	400 000 000 00	400 004 504 00	400 040 075 00	0.5%	0.700/	040	0.0
Certificates of Deposit	132,000,000.00	132,001,561.90	133,013,375.20	6.5%	3.70%	219	0.6
Commercial Paper	75,290,000.00	74,985,548.99	75,015,966.55	3.7%	2.15%	67	0.1
Corporate Note	76,408,000.00	77,243,283.00	78,448,425.87	3.8%	5.22%	241	0.6
Federal Agency Bond/Note	1,310,481,000.00	1,320,076,366.82	1,345,467,514.86	65.5%	5.17%	577	0.9
Repurchase Agreement	200,000,000.00	200,000,000.00	200,003,600.00	9.7%	2.20%	3	0.0
U.S. Treasury Bond/Note	22,000,000.00	22,376,782.52	22,547,187.50	1.1%	3.83%	222	0.5
Municipal Debt	11,750,000.00	12,215,110.56	12,619,852.50	0.6%	5.48%	1,340	3.1
Money Market Funds ¹	188,000,000.00	188,000,000.00	188,000,000.00	9.1%	2.27%		
Total Securities ²	2,015,929,000.00	1,838,898,653.79	2,055,115,922.48	100.0%	4.61%	414	0.8
Accrued Interest		20,043,252.91	20,043,252.91				
Total Portfolio	2,015,929,000.00	1,858,941,906.70	2,075,159,175.39				

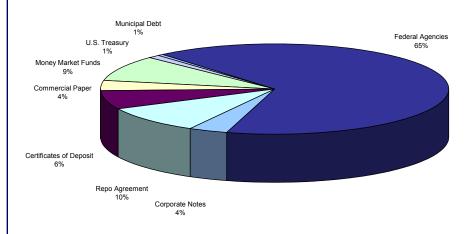
¹⁾ Yield for the money market funds is a weighted average balance with the month-end yields for the Government and Prime Obligation funds.

_

²⁾ Statistics for the total portfolio do not include the money market fund.



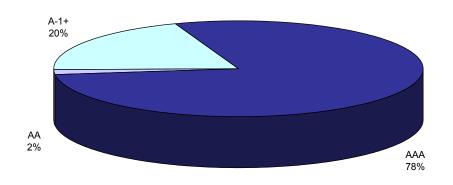
San Bernardino County Pool Sector Distribution (as of 11/30/01)



Sector	Market Value
Federal Agency Bond/Note	\$1,345,467,514.86
Corporate Note	\$78,448,425.87
Bankers' Acceptance	\$0.00
Repurchase Agreement	\$200,003,600.00
Certificates of Deposit	\$133,013,375.20
Commercial Paper	\$75,015,966.55
Money Market Funds	\$188,000,000.00
Municipal Debt	\$12,619,852.50
U.S. Treasury Bond/Note	\$22,547,187.50



San Bernardino County Pool Credit Quality Distribution (as of 11/30/01)

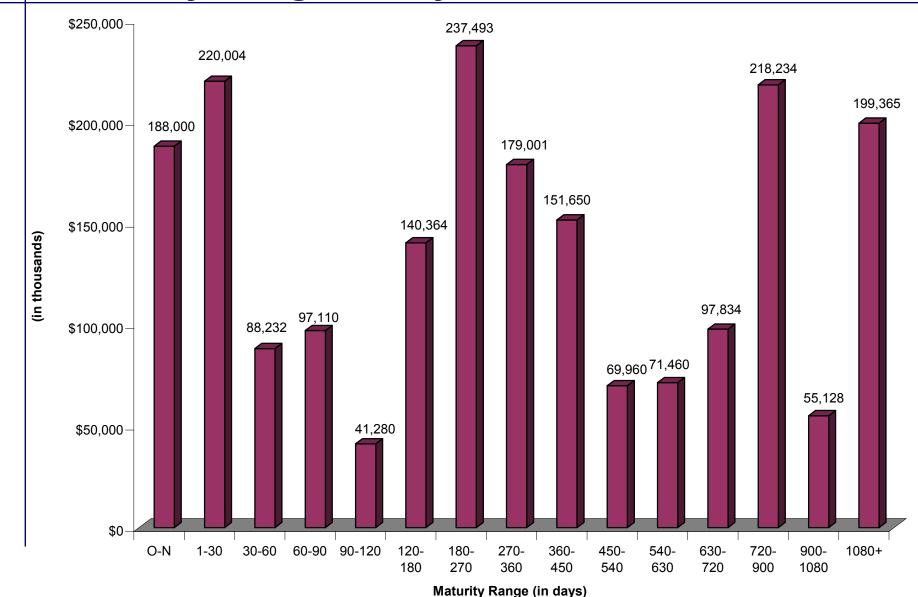


Credit Rating	Market Value
A-1+ (Short-Term)	408,032,941.75
A-1 (Short-Term)	0.00
AAA (Long-Term)	1,615,948,207.90
AA (Long-Term)	31,134,772.83

_



San Bernardino County Pool Maturity Range In Days (as of 11/30/01)





San Bernardino County Pool Portfolio Yield Summary

	Yield to Maturity		
Month	At Cost		
November 2000	6.38%		
December 2000	6.44%		
January 2001	6.19%		
February 2001	6.02%		
March 2001	5.82%		
April 2001	5.53%		
May 2001	5.27%		
June 2001	5.26%		
July 2001	5.19%		
August 2001	5.04%		
September 2001	4.82%		
October 2001	4.71%		
November 2001	4.61%		

Note: The above yields are expressed on a gross basis and do not include non-earning assets (i.e. compensating balances with banks) or administrative costs for management of the pool.