

San Bernardino County Pool Summary (as of 1/31/02)

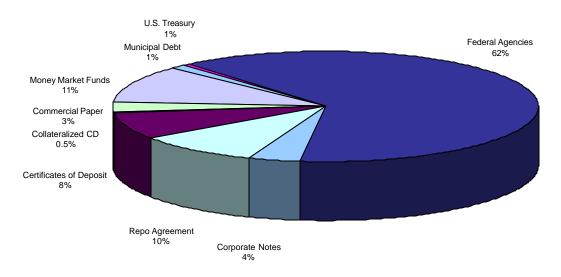
Security Type	Par Value	Amortized Cost	Market Value	Market % of Portfolio	Yield to Maturity	Weighted Average Maturity	Duration To Worst
Bankers Acceptance	0.00	0.00	0.00	0.0%			
Certificates of Deposit	157,000,000.00	157,001,041.40	157,741,054.80	7.6%	3.21%	164	0.44
Collateralized CD	10,000,000	10,000,000	10,004,790	0.47%	2.02%	130	0.35
Commercial Paper	60,961,000.00	60,817,128.75	60,829,694.61	2.9%	2.04%	43	0.12
Corporate Note	75,278,000.00	77,174,564.41	77,983,674.09	3.7%	4.39%	293	0.77
Federal Agency Bond/Note	1,285,718,000.00	1,295,853,158.30	1,315,761,917.52	63.1%	5.09%	555	0.94
Repurchase Agreement	200,000,000.00	200,000,000.00	200,000,800.00	9.6%	1.95%	1	0.00
U.S. Treasury Bond/Note	22,000,000.00	22,288,750.17	22,388,750.00	1.1%	3.82%	160	0.43
Municipal Debt	11,750,000.00	12,196,074.48	12,670,495.00	0.6%	5.48%	1,278	3.03
Money Market Funds ¹	227,000,000.00	227,000,000.00	227,000,000.00	10.9%	1.93%		
Total Securities ²	2,049,707,000.00	2,062,330,717.51	2,084,381,176.02	100.0%	4.42%	385	0.76
Accrued Interest		25,230,900.18	25,230,900.18				
Total Portfolio	2,049,707,000.00	2,087,561,617.69	2,109,612,076.20				

¹⁾ Yield for the money market funds is a weighted average balance with the month-end yields for the Federated Government and Prime Obligation funds.

²⁾ Statistics for the total portfolio do not include the money market fund.



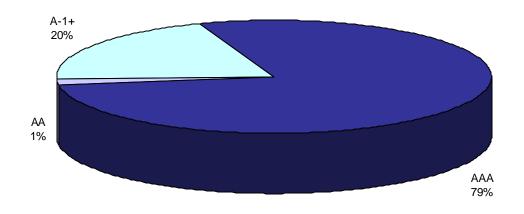
San Bernardino County Pool Sector Distribution (as of 1/31/02)



Sector	Market Value
Federal Agency Bond/Note	\$1,315,761,917.52
Corporate Note	\$77,983,674.09
Bankers Acceptance	\$0.00
Repurchase Agreement	\$200,000,800.00
Certificates of Deposit	\$157,741,054.80
Collateralized CD	\$10,004,790.00
Commercial Paper	\$60,829,694.61
Money Market Funds	\$227,000,000.00
Municipal Debt	\$12,670,495.00
U.S. Treasury Bond/Note	\$22,388,750.00



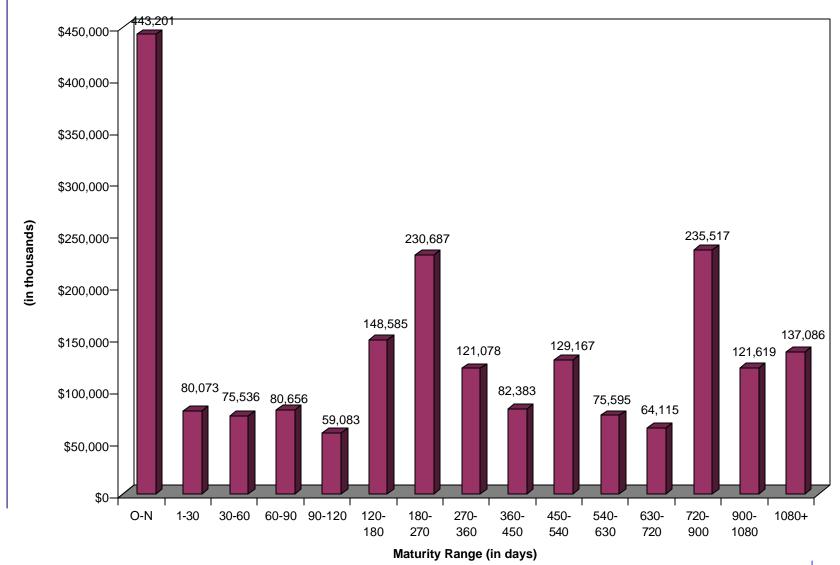
San Bernardino County Pool Credit Quality Distribution (as of 1/31/02)



Credit Rating	Market Value
A-1+ (Short-Term)	418,571,549.41
A-1 (Short-Term)	0.00
AAA (Long-Term)	1,634,892,315.35
AA (Long-Term)	30,917,311.26



San Bernardino County Pool Maturity Range In Days (as of 1/31/02)





San Bernardino County Pool Portfolio Yield Summary

	Yield to Maturity		
Month	At Cost		
January 2001	6.19%		
February 2001	6.02%		
March 2001	5.82%		
April 2001	5.53%		
May 2001	5.27%		
June 2001	5.26%		
July 2001	5.19%		
August 2001	5.04%		
September 2001	4.82%		
October 2001	4.71%		
November 2001	4.61%		
December 2001	4.36%		
January 2002	4.42%		