

San Bernardino County Pool

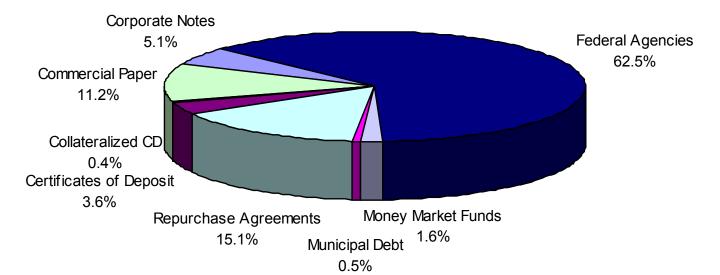
Summary (as of 7/31/03)

Security Type	Par Value	Amortized Cost	Market Value	Market % of Portfolio	Yield to Maturity At Cost	Weighted Avg. Maturity	Modified Duration
Bankers Acceptances	0.00	0.00	0.00	0.0%			
Certificates of Deposit	95,000,000.00	94,999,999.45	94,997,439.95	3.6%	1.02%	12	0.03
Collateralized CD	10,000,000.00	10,000,000.00	10,004,460.00	0.4%	1.30%	89	0.24
Commercial Paper	295,000,000.00	294,888,114.20	294,879,306.35	11.2%	1.09%	13	0.04
Corporate Notes	132,338,000.00	133,798,745.38	134,027,388.65	5.1%	2.13%	201	0.53
Federal Agencies	1,626,946,000.00	1,643,406,080.84	1,655,193,424.79	62.5%	2.64%	441	0.95
Money Market Funds	41,000,000.00	41,000,000.00	41,000,000.00	1.6%	0.95%	48	0.13
Municipal Debt	11,750,000.00	12,015,185.05	12,826,417.50	0.5%	5.48%	732	1.92
Repurchase Agreements	400,000,000.00	400,000,000.00	400,000,525.00	15.1%	1.12%	1	0.003
U.S. Treasuries	0.00	0.00	0.00	0.0%			
Total Securities	2,612,034,000.00	2,630,108,124.92	2,642,928,962.24	100.0%	2.13%	292	0.64
Cash Balance	71,649,209.28	71,649,209.28	71,649,209.28				
Total Investments	2,683,683,209.28	2,701,757,334.20	2,714,578,171.52				
Accrued Interest		16,015,120.37	16,015,120.37				
Total Portfolio	2,683,683,209.28	2,717,772,454.57	2,730,593,291.89				

1. Yield for the money market funds is a weighted average of the month-end yields for the Federated Government, Federated Prime, and Goldman Sachs Prime Obligations funds

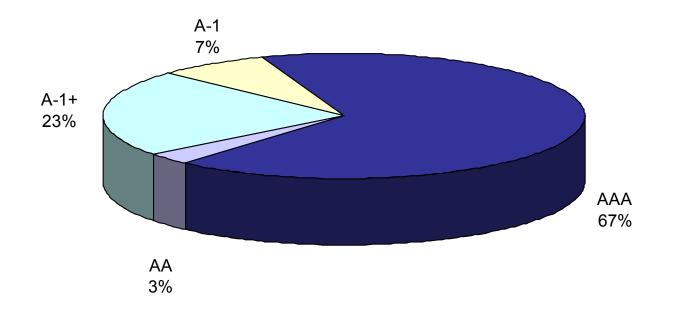
2. Statistics for the total portfolio include money market funds

San Bernardino County Pool Sector Distribution (as of 7/31/03)



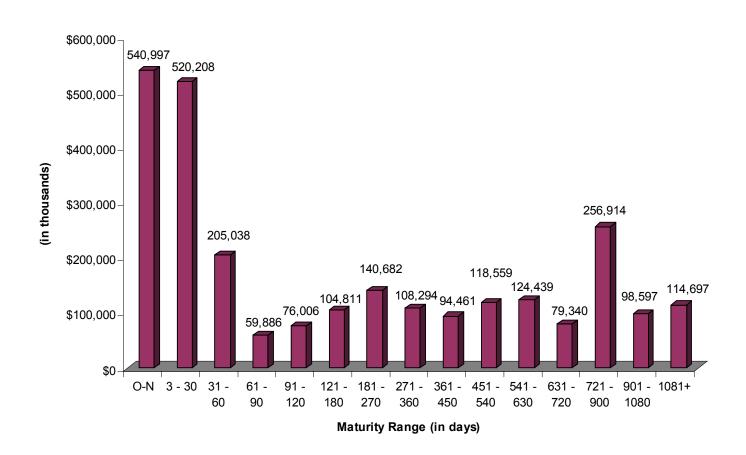
Sector	Market Value		
Bankers Acceptance	0.00		
Certificates of Deposit	94,997,439.95		
Collateralized CD	10,004,460.00		
Commercial Paper	294,879,306.35		
Corporate Note	134,027,388.65		
Federal Agencies	1,655,193,424.79		
Money Market Funds	41,000,000.00		
Municipal Debt	12,826,417.50		
Repurchase Agreement	400,000,525.00		
U.S. Treasuries	0.00		

San Bernardino County Pool Credit Quality Distribution (as of 7/31/03)



Credit Rating	Market Value			
A-1+ (Short-Term)	594,904,236.30			
A-1 (Short-Term)	194,973,035.00			
AAA (Long-Term)	1,766,544,787.29			
AA (Long-Term)	86,506,903.65			

San Bernardino County Pool Maturity Range Distribution (as of 7/31/03)



PFM'

San Bernardino County Pool Portfolio Yield Summary

Yield to Maturity	
At Cost	
3.50%	
3.35%	
3.28%	
3.24%	
3.06%	
2.85%	
2.77%	
2.54%	
2.56%	
2.45%	
2.29%	
2.26%	
2.13%	

1. Gross yields not including non-earning assets (compensating bank balances) or administrative costs for management of the pool

2. All historical yields restated to include money market funds