

San Bernardino County Pool Summary (as of 5/31/08)

Security Type	Par Value	Amortized Cost	Market Value	Market % of Portfolio	Yield to Maturity At Cost	Weighted Avg. Maturity	Modified Duration
Bankers Acceptances	0.00	0.00	0.00	0.0%			
Certificates of Deposit	895,000,000.00	895,452,195.25	895,471,288.40	19.1%	2.93%	83	0.22
Collateralized CD	0.00	0.00	0.00	0.0%			
Commercial Paper	710,000,000.00	707,402,357.40	707,484,115.00	15.1%	2.70%	50	0.14
Corporate Notes	193,234,000.00	196,335,402.52	195,280,997.78	4.2%	3.37%	403	1.05
Federal Agencies	2,440,167,000.00	2,449,553,378.71	2,459,496,064.50	52.6%	4.25%	544	1.30
Money Market Funds	309,000,000.00	309,000,000.00	309,000,000.00	6.6%	2.48%	1	0.003
Municipal Debt	0.00	0.00	0.00	0.0%			
Repurchase Agreements	100,000,000.00	100,000,000.00	100,000,390.00	2.1%	2.45%	2	0.005
U.S. Treasuries	15,000,000.00	14,987,266.95	15,069,135.00	0.3%	3.36%	137	0.38
Total Securities	4,662,401,000.00	4,672,730,600.83	4,681,801,990.68	100.0%	3.56%	326	0.79
Cash Balance	136,672,299.56	136,672,299.56	136,672,299.56				
Total Investments	4,799,073,299.56	4,809,402,900.39	4,818,474,290.24				
Accrued Interest		35,456,121.68	35,456,121.68				
Total Portfolio	4,799,073,299.56	4,844,859,022.07	4,853,930,411.92				

1. Yield for the money market funds is a weighted average of the month-end yields for the Federated Government, Federated Prime, and Goldman Sachs Prime Obligations funds.

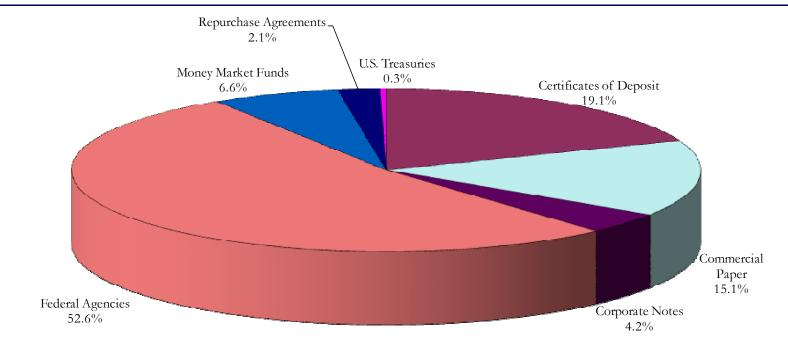
2. Statistics for the total portfolio include money market funds.

3. Market prices are derived from closing bid prices as of the last business day of the month as supplied by F.T. Interactive Data, Bloomberg or Telerate. Prices that fall between data points are interpolated.



San Bernardino County Pool

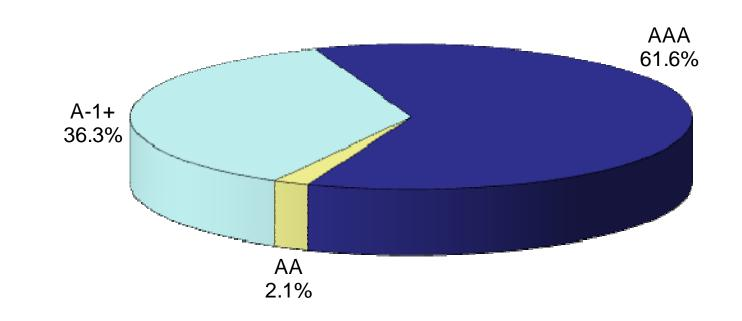
Sector Distribution (as of 5/31/08)



Sector	Market Value		
Bankers Acceptance	0.00		
Certificates of Deposit	895,471,288.40		
Collateralized CD	0.00		
Commercial Paper	707,484,115.00		
Corporate Note	195,280,997.78		
Federal Agencies	2,459,496,064.50		
Money Market Funds	309,000,000.00		
Municipal Debt	0.00		
Repurchase Agreement	100,000,390.00		
U.S. Treasuries	15,069,135.00		



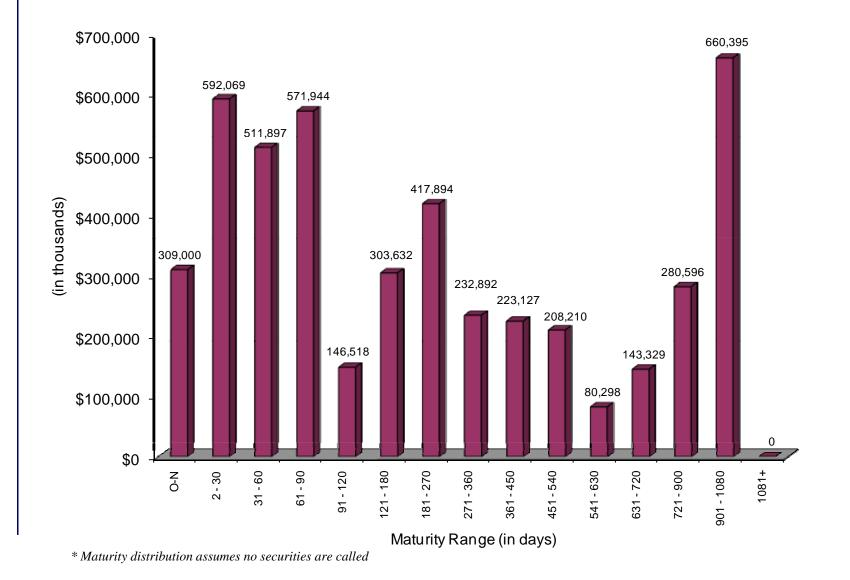
San Bernardino County Pool Credit Quality Distribution (as of 5/31/08)



Credit Rating	Market Value
A-1+ (Short-Term)	1,702,955,793.40
A-1 (Short-Term)	0.00
AAA (Long-Term)	2,882,707,677.17
AA (Long-Term)	96,138,520.11



San Bernardino County Pool Maturity Distribution (as of 5/31/08)





San Bernardino County Pool Portfolio Yield Summary

Yield to Maturity		
At Cost		
5.05%		
5.06%		
5.08%		
5.12%		
5.12%		
5.06%		
4.98%		
4.95%		
4.64%		
4.27%		
3.98%		
3.64%		
3.56%		

1. Gross yields not including non-earning assets (compensating bank balances) or administrative costs for management of the pool.

2. All historical yields restated to include money market funds.