

San Bernardino County Pool Summary (as of 1/31/09)

Security Type	Par Value	Amortized Cost	Market Value	Market % of Portfolio	Yield to Maturity At Cost	Weighted Avg. Maturity	Modified Duration
Bankers Acceptances	0.00	0.00	0.00	0.0%			
Certificates of Deposit	300,000,000.00	300,032,322.25	300,225,580.00	6.7%	2.01%	30	0.08
Collateralized CD	0.00	0.00	0.00	0.0%			
Commercial Paper	414,538,000.00	414,135,613.71	414,368,727.33	9.2%	1.37%	28	0.08
Corporate Notes	147,534,000.00	148,918,361.24	148,244,277.56	3.3%	2.93%	221	0.57
Federal Agencies	3,065,151,000.00	3,082,033,360.89	3,115,178,170.44	69.0%	3.07%	461	0.86
Money Market Funds	406,000,000.00	406,000,000.00	406,000,000.00	9.0%	0.77%	1	0.003
Municipal Debt	0.00	0.00	0.00	0.0%			
Repurchase Agreements	100,000,000.00	100,000,000.00	99,999,430.00	2.2%	0.24%	2	0.006
TLGP Corp. Notes	25,000,000.00	24,931,727.75	24,807,100.00	0.6%	1.74%	895	2.38
U.S. Treasuries	0.00	0.00	0.00	0.0%			
Total Securities	4,458,223,000.00	4,476,051,385.84	4,508,823,285.33	100.0%	2.56%	335	0.66
Cash Balance	109,954,193.73	109,954,193.73	109,954,193.73				
Total Investments	4,568,177,193.73	4,586,005,579.57	4,618,777,479.06				
Accrued Interest		33,891,773.61	33,891,773.61				
Total Portfolio	4,568,177,193.73	4,619,897,353.18	4,652,669,252.67				

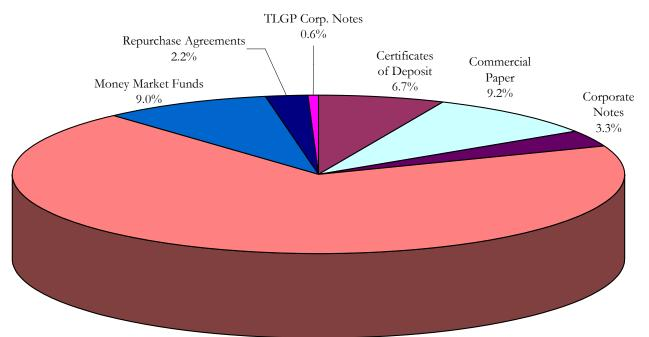
1. Yield for the money market funds is a weighted average of the month-end yields for the Federated, Goldman, and Fidelity money market funds.

2. Statistics for the total portfolio include money market funds.

3. Market prices are derived from closing bid prices as of the last business day of the month as supplied by F.T. Interactive Data, Bloomberg, or Telerate. Prices that fall between data points are interpolated.



San Bernardino County Pool Sector Distribution (as of 1/31/09)

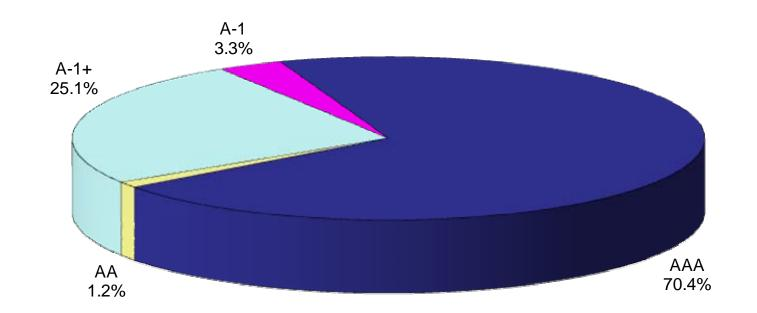


Federal Agencies 69.0%

Sector	Market Value
Bankers Acceptance	0.00
Certificates of Deposit	300,225,580.00
Collateralized CD	0.00
Commercial Paper	414,368,727.33
Corporate Note	148,244,277.56
Federal Agencies	3,115,178,170.44
Money Market Funds	406,000,000.00
Municipal Debt	0.00
Repurchase Agreement	99,999,430.00
TLGP Corp. Notes	24,807,100.00
U.S. Treasuries	0.00



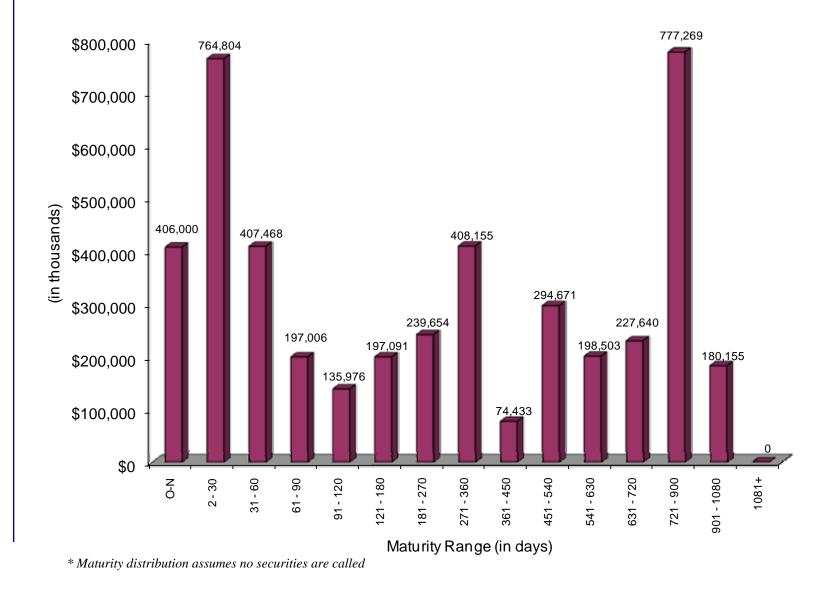
San Bernardino County Pool Credit Quality Distribution (as of 1/31/09)



Credit Rating	Market Value
A-1+ (Short-Term)	1,133,578,250.92
A-1 (Short-Term)	150,076,227.50
AAA (Long-Term)	3,172,532,142.21
AA (Long-Term)	52,636,664.70



San Bernardino County Pool Maturity Distribution (as of 1/31/09)





San Bernardino County Pool Portfolio Yield Summary

	Yield to Maturity
Month	At Cost
January 2008	4.64%
February 2008	4.27%
March 2008	3.98%
April 2008	3.64%
May 2008	3.56%
June 2008	3.55%
July 2008	3.54%
August 2008	3.51%
September 2008	3.39%
October 2008	3.14%
November 2008	2.98%
December 2008	2.63%
January 2009	2.56%

1. Gross yields not including non-earning assets (compensating bank balances) or administrative costs for management of the pool.

2. All historical yields restated to include money market funds.